HITACHI

Reliable solutions

za/is26U



Notes: Standard and optional equipment may vary by country, please consult your Hitachi dealer for details. The machines shown on this brochure are so positioned for the sake of demonstrations. When leaving the machine, be sure to rest the bucket on the ground.



HYDRAULIC EXCAVATOR

Model Code : ZX26U-5A

Engine Rated Power: 14.5 kW (19.4 HP)
Operating Weight: Canopy 2 630 kg
Cab 2 770 kg
Backhoe Bucket: ISO Heaped: 0.06 m³

ZAXIS Empower your Vision.

Trustworthy and User-Friendly New Compact Excavators

The new series of Hitachi compact excavators has evolved even further.

We listen to customers' needs, provide solutions, and adopt fresh ideas into our new products.

The outcome is reflected in our new excavators that are compact, productive and nimble.

The round body is smart and its wide-opening covers provide direct access to service points for quick maintenance.

The operator station is full of easy-to-use controls, an informative monitor, and a comfortable operator seat.

Operator Comfort



Comfort x High Performance

Operator Comfort and High Controllability

The work space is roomier than ever, despite being a compact excavator, while hydraulic pilot levers boost operating efficiency. The ZAXIS 26U is ready to get the job done on various job sites.



ROPS/OPG (TOP Guard) Cab and 4-pilar Canopy

The rugged cab and 4-pillar canopy effectively protect the operator against tipping and are ruggedly designed in accordance with the ROPS* standard. All models are protected with an OPG** top guard against falling objects

*Roll-Over Protective Structure

**Operator Protective Guard

Theft Deterrent System (Optional)

The electronic immobilizer requires the entry of a password via the numeric keypad each time the engine is started to prevent theft and vandalism.



Newly Developed Spacious Cab

The operator will feel the spaciousness of the new cab right away: 60 mm longer and 35 mm wider than increase in width, compared to the conventional equivalent. The operator will also feel confident and comfortable. An 80 mm increase in door width means easy access to the operator seat.





Easy Maintenance

Simplified Maintenance for Everyday Use

Wide-open covers give direct, quick access to main components for easy daily inspection and servicing, such as filter replacement.



Easy Access for Engine Maintenance

With the seat tilted up, the top of engine is exposed for easy maintenance.



Hydraulic pump

Pilot filter

Control valve

Spare power supply (12 V)

Smaller, Lighter Fuel Tank

Cover



One-touch-open radiator cover and large cooling duct with good cooling ability

With the 2-way selector valve, the operator can effortlessly select the piping for the breaker or grapple.

2-Way Selector Valve (Optional)

Breaker **S**Grapple



Notes: The perspective view on this page shows the imaginary layout of components.





High-Quality Hitachi Products

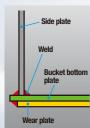
Hitachi has been globally acclaimed for its technological prowess and high-performance products ever since the launch of its first hydraulic excavator in 1949. Its Design Division has adopted the 3D-CAD system for ease of analysis and data

crunching to churn out quality products and slash development lead times. Newly developed products have been vigorously tested in multiple ways, such as extended-hours of durability and evaluation tests, at a vast Hitachi 4,270,000 m² test field under critical operating conditions – for instance, tropical or freezing weather conditions before unveiling new products.

Durable Flat Bottom Bucket

This widely acclaimed flat bottom bucket, comes as a standard item to

the bucket bottom from wearing. Wide wear plates are also welded to the bucket bottom protection increase durability



Strong Front Attachment

The front pins are jointed with a tight fit to significantly reduce jerking and noise, while enhancing durability. Those pins are lubricated with HN bushings which allow abundant grease-retaining capacity, extending greasing intervals up to 500 hours, while the main hoses are sheathed with hose protectors at the swing post and the bottom side of the boom cylinder is protected with a V-shaped guard.



Hydraulic hose guard

The bucket hose is covered with a and interference.



Boom cylinder guard

The cylinder guard has a strong inverted V-shaped structure.





SPECIFICATIONS

ENGINE	
Model	3TNV76
Type	Water-cooled, 4-cycle, swirl combustion chamber injection type diesel engine
No. of cylinders	3
Rated power	
ISO 9249, net	14.5 kW (19.4 HP) at 2 500 min-1 (rpm)
EEC 80/1269, net	14.5 kW (19.4 HP) at 2 500 min-1 (rpm)
SAE J1349, net	14.5 kW (19.4 HP) at 2 500 min-1 (rpm)
Maximum torque	64.1 Nm (6.5 kgfm) at 1 800 min-1 (rpm)
Piston displacement	1.115 L
Bore and stroke	76 mm x 82 mm
Batteries	1 × 12 V / 36 Ah

HYDRAULIC SYSTEM

Hydraulic Pumps

Main pumps	2 variable displacement axial piston pumps
	1 gear pump
Maximum oil flow	2 x 30.0 L/min
	1 x 16.3 L/min
Pilot pump	1 gear pump
Maximum oil flow	6.8 L/min

Hydraulic Motors

Travel	2 variable displacement axial piston motors
Swing	1 gear motor

Relief Valve Settings

Implement circuit	24.5 MPa (250 kgf/cm ²)
Swing circuit	18.6 MPa (190 kgf/cm ²)
Travel circuit	24.5 MPa (250 kgf/cm²)
Pilot circuit	3.9 MPa (40 kgf/cm ²)

Hydraulic Cylinders

	Quantity	Bore	Rod diameter	Stroke
Boom (4-Pillar canopy)	1	75 mm	45 mm	567 mm
Boom (Cab)	1	75 mm	45 mm	553 mm
Arm	1	65 mm	40 mm	549 mm
Bucket	1	55 mm	35 mm	437 mm
Blade	1	75 mm	45 mm	144 mm
Boom swing	1	75 mm	40 mm	415 mm

UPPERSTRUCTURE

Swing Device

The axial piston motor with planetary reduction gear is bathed in oil and the swing circle is single-row. The swing parking brake is of the spring-set/hydraulic-released disc type.

Swing speed	9.1 min ⁻¹ (rpm)
Swing torque	3.5 kNm (357 kgfm

Operator's Cab

An independent spacious cab, 1 050 mm wide by 1 610 mm high, conforming to ISO* Standards. Reinforced glass windows on 4 sides for visibility. Front windows (upper and lower) can be opened.

UNDERCARRIAGE

Tracks

Tractor-type undercarriage. Welded track frame using selected materials. Side frame welded to track frame.

Numbers of Rollers on Each Side

Upper roller	1
Lower rollers	4

Travel Device

Each track driven by a 2-speed axial piston motor. Parking brake is of the spring-set/hydraulic-released disc type. Automatic transmission system: High-Low.

Maximum traction force ... 20.1 kN (2 050 kgf)

SERVICE REFILL CAPACITIES

Fuel tank	34.0 L
Engine coolant	3.1 L
Engine oil	3.7 L
Travel device (each side)	0.6 L
Hydraulic system	39.0 L
Hydraulic oil tank	24.0 L

WEIGHTS AND GROUND PRESSURE

Operating Weight and Ground Pressure

4-PILLAR CANOPY

Including 2.10 m boom, 0.06 m³ bucket (ISO heaped) and extra piping.

Shoe type	Shoe width	Arm length	kg	kPa(kgf/cm²)
Rubber shoe	300 mm	1.17 m	2 630 *	24.8 (0.25)

^{*} Operating weight with fully serviced, +80 kg operator ISO 6016.

CAE

Including 2.10 m boom, 0.06 m³ bucket (ISO heaped) and extra piping.

Shoe type	Shoe width	Arm length	kg	kPa(kgf/cm²)
Rubber shoe	300 mm	1.17 m	2 770 *	26.2 (0.27)

^{*} Operating weight with fully serviced, +80 kg operator ISO 6016.

BUCKET AND ARM DIGGING FORCE		
Arm length	1.17 m	
Bucket digging force ISO	22.3 kN (2 270 kgf)	
Bucket digging force SAE : PCSA	18.0 kN (1 830 kgf)	
Arm crowd force ISO	15.2 kN (1 550 kgf)	
Arm crowd force SAE : PCSA	14.3 kN (1 460 kgf)	

BACKHOE ATTACHMENTS

Boom and arms are of welded, box-section design. A 2.10 m boom and 1.17 m arm are available.

Buckets

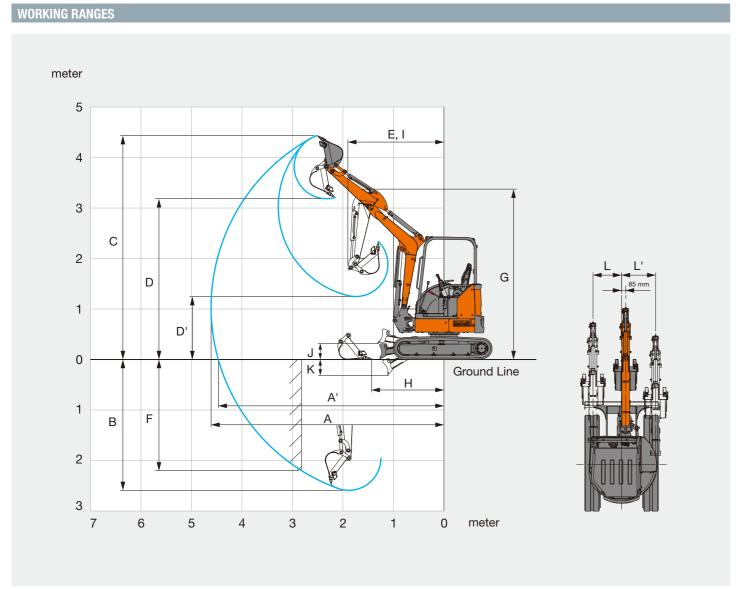
Capacity	Wi	dth			Recommendation
ISO heaped	Without side cutters	With side cutters	No. of teeth	Weight	Arm 1.17 m
0.05 m ³	400 mm	450 mm	3	61.0 kg	0
0.06 m ³	450 mm	500 mm	3	64.0 kg	0

O Suitable for materials with density of 2 000 kg/m³ or less

10

^{*} International Organization for Standardization

SPECIFICATIONS

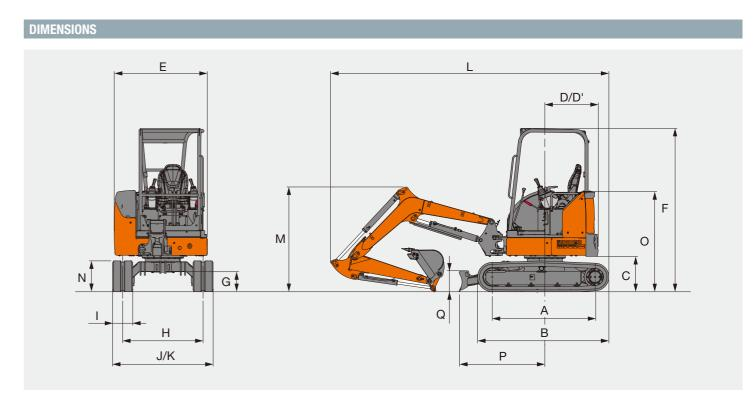


This illustration shows with 1.17 m arm, 0.06 m³ bucket and 300 mm rubber shoes.

ZX26	6U-5A
Arm 1	.17 m

		ZX20U-5A				
		Arm 1	.17 m			
		4-Pillar Canopy	Cab			
Α	Max. digging reach	4 6	30			
A'	Max. digging reach (on ground)	4 4	90			
В	Max. digging depth	2 5	90			
С	Max. cutting height	4 450	4 280			
D	Max. dumping height	3 190 3 040				
D'	Min. dumping height	1 250 1 160				
Е	Min. swing radius	1 920	2 010			
F	Max. vertical wall digging depth	2 2	00			
G	Front height at Min. swing radius	3 380 3 290				
Н	Min. level crowding distance	1 480				
1	Working radius at Min. swing radius (Max. boom-swing angle)	1 280 1 300				
J	Blade bottom highest position above ground	320				
Κ	Blade bottom lowest position above ground	315				
L/I	_' Offset distance	555 /	7700			
Ma	ax. boom-swing angle (deg.)	70 /	60			

12



This illustration shows with 1.17 m arm, 0.06 m^3 bucket and 300 mm rubber shoes.

		Unit: mn
	ZX26	6U-5A
	4-Pillar Canopy	Cab
A Distance between tumblers	1.5	530
B Undercarriage length	1 9	960
C Counterweight clearance	5.	30
D Rear-end swing radius	79	95
D' Rear-end length	79	95
E Overall width of upperstructure	1 390	1 420
F Overall height of 4-pillar canopy	24	430
G Min. ground clearance	31	00
H Track gauge	12	200
I Track shoe width	31	00
J Undercarriage (Blade) width	1.5	500
K Overall width	1.5	500
L Overall length	4 1	60
M Overall height of boom	1.5	570
N Track height	4	65
O Engine cover-height	1 490	1 470
P Horizontal distance to blade	12	280
Q Blade height	33	20

13

Unit: mm

LIFTING CAPACITIES (Without bucket)

- Notes: 1. Ratings are based on ISO 10567.
 2. Lifting capacity does not exceed 75% of tipping load with the machine on firm, level ground or 87% full hydraulic capacity.
 3. The load point is the center-line of the bucket pivot mounting pin on the arm.
 4. *Indicates load limited by hydraulic capacity.
 5. 0 m = Ground.

A: Load radius B: Load point height C: Lifting capacity

For lifting capacities, subtract bucket and quick hitch weight from lifting capacities without bucket.

ZX26U-5A 4-Pilla	ır Canopy V	ersion, Blad	e above Grou	und		Rating o	over-front 🗀 l	Rating over-side	or 360 degrees	Unit: 1 000 kg
	Load			Load	radius				At max, reach	
Conditions	point	1.0) m	2.0) m	3.0) m		At max. readin	
	height m	ů	@	ů	©	ů	@	ů	@	meter
Boom 2.10 m	2					0.55	0.41	0.37	0.28	3.83
Arm 1.17m Counterweight	1					0.52	0.38	0.34	0.25	3.98
240 kg Rubber shoe	0 (Ground)			0.94	0.65	0.50	0.36	0.36	0.26	3.80
300 mm	-1	*1.80	*1.80	0.95	0.66	0.50	0.37	0.45	0.33	3.24

ZX26U-5A 4-Pilla	ar Canopy \	ersion, Blad	e on Ground			🖒 Rating o	over-front 🗯 l	Rating over-side	or 360 degrees	Unit: 1 000 kg
	Load			Load	radius				At max, reach	
Conditions	point	1.0) m	2.0) m	3.0) m		At max. reach	
	height m	ů	-	ů	@	Ů	-	ů	-	meter
Boom 2.10 m	2					*0.81	0.41	*0.60	0.28	3.83
Arm 1.17m Counterweight	1					*1.06	0.38	*0.63	0.25	3.98
240 kg Rubber shoe	0 (Ground)			*1.73	0.65	*1.20	0.36	*0.76	0.26	3.80
300 mm	-1	*1.80	*1.80	*1.88	0.66	*1.06	0.37	*0.91	0.33	3.24

ZX26U-5A CAB V	/ersion, Bla	de above Gr	ound			Rating o	over-front 🗀 l	Rating over-side	or 360 degrees	s Unit: 1 000 kg
	Load			Load	radius				At max, reach	
Conditions	point	1.0) m	2.0) m	3.0) m		At max. reach	
	height m	ů	-	ů	©	ů	©	ů	©	meter
Boom 2.10 m	2					0.65	0.49	0.44	0.34	3.83
Arm 1.17m Counterweight	1					0.61	0.46	0.41	0.31	3.98
210 kg Rubber shoe	0 (Ground)			1.11	0.78	0.59	0.44	0.43	0.32	3.80
300 mm	-1	*1.80	*1.80	1.12	0.79	0.60	0.45	0.54	0.41	3.24

ZX26U-5A CAB V	ersion, Bla	de on Groun	d			Rating o	over-front 🕮 I	Rating over-side	or 360 degrees	unit: 1 000 kg
	Load			Load	radius				At max, reach	
Conditions	point	1.0) m	2.0) m	3.0) m		At max. reach	
	height m	ů	@	ů	•	ů	@	ů	@	meter
Boom 2.10 m	2					*0.81	0.49	*0.60	0.34	3.83
Arm 1.17m Counterweight	1					*1.06	0.46	*0.63	0.31	3.98
210 kg Rubber shoe	0 (Ground)			*1.73	0.78	*1.20	0.44	*0.76	0.32	3.80
300 mm	-1	*1.80	*1.80	*1.88	0.79	*1.06	0.45	*0.91	0.41	3.24

EQUIPMENT

Standard and optional equipment may vary by country, so please consult your Hitachi dealer for details.

ENGINE	4-PILLAR CANOPY
Air cleaner double filters	Anti-slip plate
Cartridge-type engine oil filter	Arm rests
Fuel main filter	Drink holder
Radiator reserve tank	Electric horn
Water-separator for engine fuel	Floor mat
	ROPS/OPG canopy

HYDRAULIC SYSTEM	
Full-flow filter	•
Hydraulic pilot type control levers	•
Pilot control shut-off lever with neutral engine start system	•
Pilot filter	•
Suction filter	•
Swing parking brake	•
Travel parking brake	•
Two-speed travel system with auto kickdown	•

4-PILLAR CANOPY				
Anti-slip plate	•			
Arm rests	•			
Drink holder	•			
Electric horn	•			
Floor mat	•			
ROPS/OPG canopy	•			
Seat belt	•			
Spare power supply	•			
Suspension seat	•			

AM/FM radio	•
Anti-slip plate	(
Arm rests	(
Defroster	(
Drink holder	(
Electric horn	(
Floor mat	(
Heater	(
ROPS/OPG cab	(
Seat belt	(
Spare power supply	(
Suspension seat	
Window washer	

: Standard equipment	O : Optional equipmen
UPPER STRUCT	TURE
Auxiliary function lever (AFL	L) O
Auxiliary overload relief valv	ve O
Counterweight (cab) 210 k	(g •
Counterweight (4-pillar can	nopy) 240 kg
Pilot accumulator	0
Travel motion alarm	0

UNDERCARRIAGE	
Rubber shoe 300 mm	•

FRONT ATTACHMENTS	
Arm 1.17 m	•
Boom 2.10 m	•
Extra piping	0
HN bushing	•

MISCELLANEOUS		
Theft deterrent system*	0	

14 15

^{*} Hitachi Construction Machinery cannot be held liable for theft, any system will just minimize the risk of theft.



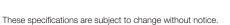
Hitachi Environmental Vision 2050

Our Environmental Vision envisions a low-carbon society; a resource efficient society; a harmonized society with nature. To achieve such a sustainable society, we have established a set of long-term environmental targets called Hitachi Environmental Innovation 2050.

www.hitachi-c-m.com

Reducing Environmental Impact by New ZAXIS

Hitachi makes a green way to cut carbon emissions for global warming prevention according to LCA*. New ZAXIS utilizes lots of technological advances, including the new ECO mode, and Isochronous Control. Hitachi has long been committed to recycling of components, such as aluminum parts in radiators and oil cooler. Resin parts are marked for recycling.
*Life Cycle Assessment – ISO 14040



Illustrations and photos show the standard models, and may or may not include optional equipment, accessories, and all standard equipment with some differences in color and features.

Before use, read and understand the Operator's Manual for proper operation.

Hitachi Construction Machinery Co., Ltd.